A G E N D A JAMES CITY COUNTY BOARD OF SUPERVISORS READING FILE County Government Center Board Room 101 Mounts Bay Road, Williamsburg, VA 23185 September 14, 2021 5:00 PM

A. FOR YOUR INFORMATION

1. Investment and Cash Summaries for FY2021 4th Quarter

ITEM SUMMARY

DATE: 9/14/2021

TO: The Board of Supervisors

FROM: Jennifer Tomes, Treasurer

SUBJECT: Investment and Cash Summaries for FY2021 4th Quarter

ATTACHMENTS:

	Description	Туре				
D	Memorandum	Cover Memo				
D	Investment Report	Exhibit				
D	Cash Report	Exhibit				
REVIEWERS:						

Department	Reviewer	Action	Date
Board Secretary	Fellows, Teresa	Approved	9/1/2021 - 9:21 AM

MEMORANDUM

DATE: July 29, 2021

TO: The James City County Board of Supervisors

FROM: Jennifer Tomes, Treasurer

SUBJECT: Investment and Cash Summaries for FY2021 4th Quarter

Attached you will find information related to the County's investment portfolio and cash summary as of June 31, 2021. Please note, an additional \$5M was moved to the investment account in June 2021.

Please let me know if you have any questions or concerns.

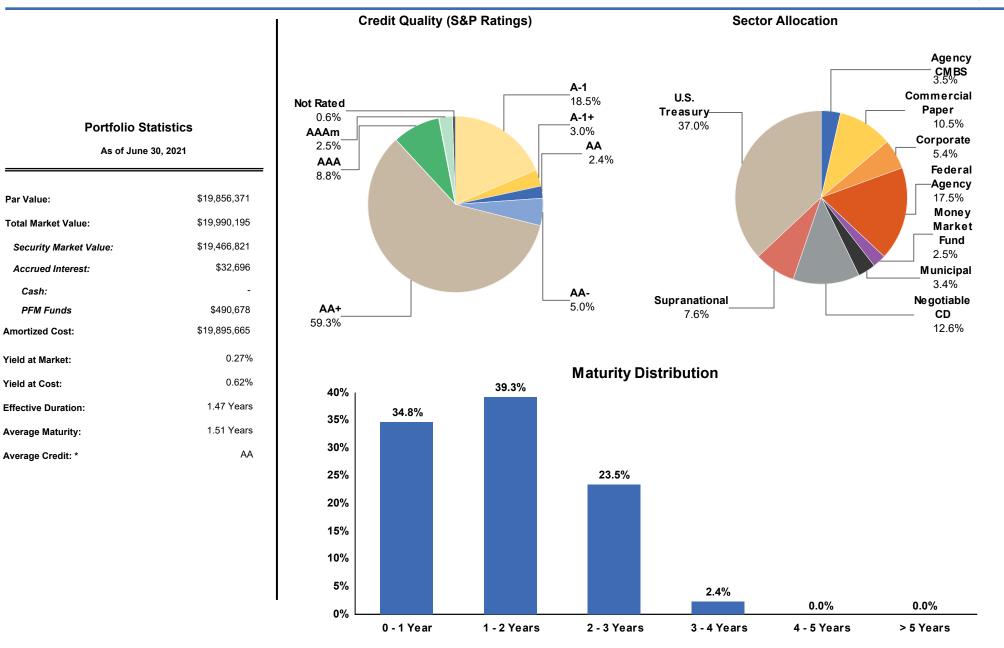
_/___ BOSMemo.pre

Attachment

For the Quarter Ended June 30, 2021



Portfolio Snapshot

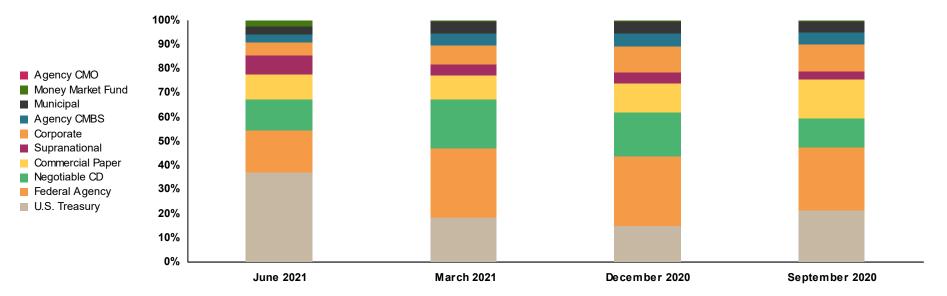


* An average of each security's credit rating assigned a numeric value and adjusted for its relative weighting in the portfolio.

Portfolio Composition

Sector Allocation

	June 30, 2021		March 31, 2021		December 31, 2020		September 30, 2020	
Sector	MV (\$MM)	% of Total	MV (\$MM)	% of Total	MV (\$MM)	% of Total	MV (\$MM)	% of Total
U.S. Treasury	7.4	37.0%	2.8	18.6%	2.2	15.0%	3.2	21.4%
Federal Agency	3.5	17.5%	4.3	28.6%	4.3	28.7%	3.9	26.0%
Negotiable CD	2.5	12.6%	3.0	20.1%	2.7	18.1%	1.8	11.8%
Commercial Paper	2.1	10.5%	1.5	10.0%	1.8	12.0%	2.4	16.1%
Supranational	1.5	7.6%	0.7	4.5%	0.7	4.5%	0.5	3.5%
Corporate	1.1	5.4%	1.1	7.6%	1.6	10.9%	1.6	11.0%
Agency CMBS	0.7	3.5%	0.7	5.0%	0.8	5.3%	0.8	5.1%
Municipal	0.7	3.4%	0.8	5.1%	0.8	5.1%	0.7	4.6%
Money Market Fund	0.5	2.5%	0.1	0.5%	0.1	0.4%	0.1	0.5%
Total	\$20.0	100.0%	\$15.0	100.0%	\$15.0	100.0%	\$14.9	100.0%

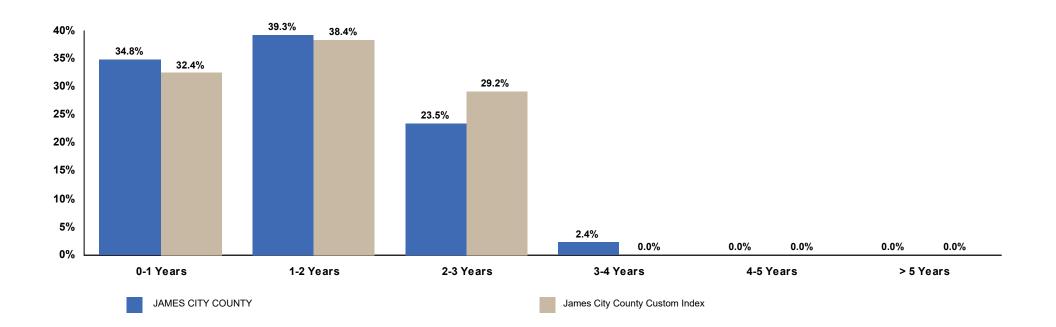


Detail may not add to total due to rounding.

Maturity Distribution

As of June 30, 2021

Portfolio/Benchmark	Yield at Market	Average Maturity	0-1 Years	1-2 Years	2-3 Years	3-4 Years	4-5 Years	>5 Years
JAMES CITY COUNTY	0.27%	1.51 yrs	34.8%	39.3%	23.5%	2.4%	0.0%	0.0%
James City County Custom Index	0.20%	1.50 yrs	32.4%	38.4%	29.2%	0.0%	0.0%	0.0%



FY2021

James City County Cash Summary Jennifer D. Tomes, Treasurer June 30, 2021

	As of	Previous	Previous
Cash on Deposit - Checking:	<u>6/30/2021</u>	Quarter	Fiscal Year
General Fund Deposit	\$32,832,545.07	\$30,953,181.36	\$ 22,344,726.94
Parks & Rec Credit Cards	\$0.00	\$0.00	\$ 192,698.60
Community Development Credit Cards	\$1,992,007.15	\$1,500,979.36	\$ 348,046.77
Other General Fund Credit Cards	\$27,225,821.81	\$14,314,794.39	\$ 11,755,839.50
Miscellaneous Escrow	\$1,425,181.82	\$1,220,031.82	\$ 1,244,756.82
Checking Total:	\$63,475,555.85	\$ 47,988,986.93	\$ 35,886,068.63
Cash on Deposit - Investments:			
Local Government Investment Pool (LGIP)	\$36,393,169.65	\$36,384,969.00	\$ 36,326,533.26
PFM	\$19,902,839.55	\$14,889,313.32	\$ 14,630,825.76
Investements Total:	\$56,296,009.20	\$ 51,274,282.32	\$ 50,957,359.02
CASH AMOUNT TOTAL:	<u>\$ 119,771,565.05</u>	<u>\$ 99,263,269.25</u>	<u>\$ 86,843,427.65</u>
General Fund Tax Balances Owed:			
Current Real Estate Taxes (2nd half due June)	\$ 1,313,812.19	\$51,610,463.53	\$ 1,568,030.74
Delinquent Real Estate Taxes	\$ 494,627.09	\$628,080.19	\$ 772,806.12
Real Estate Taxes Total:	\$1,808,439.28	\$ 52,238,543.72	\$ 2,340,836.86
Current Personal Property Taxes (1st half due June)	\$25,696,927.06	\$21,707,117.39	\$ 23,551,904.11
Delinquent Personal Property Taxes	\$1,324,349.98	\$1,863,577.53	\$ 1,368,558.67
Personal Property Taxes	\$27,021,277.04	\$ 23,570,694.92	\$ 24,920,462.78
Current Public Service Taxes (1st half due June)	\$ 2,310,419.00	\$4,635,218.88	\$ 1,628,048.10
Delinquent Public Service Taxes	\$-	\$41.75	\$-
Public Service Taxes	\$2,310,419.00	\$ 4,635,260.63	\$ 1,628,048.10
Current Business License	\$417,362.90	\$75,702.79	\$ 457,008.77
Delinquent Business License	\$213,377.34	\$265,198.10	\$ 182,074.44
Business License	\$630,740.24	\$ 340,900.89	\$ 639,083.21
Current Excise Taxes	\$14,001.51	\$3,765.13	\$ 49,967.83
Delinquent Excise Taxes	\$114,403.34	\$115,398.62	\$ 99,424.75
Excise Taxes	\$128,404.85	\$ 119,163.75	\$ 149,392.58
GENERAL FUND TAX OWED TOTAL:	\$ 31,899,280.41	<u>\$ 80,904,563.91</u>	<u>\$ 28,049,775.43</u>